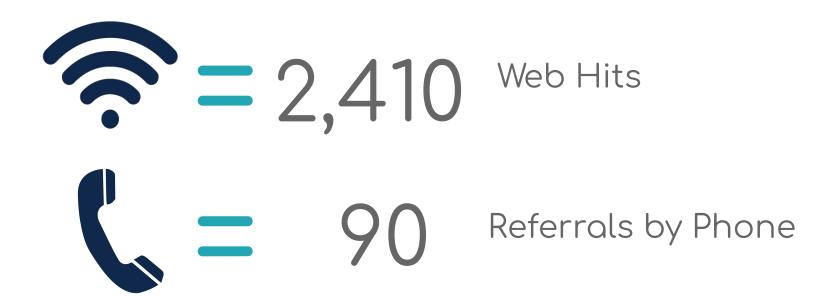


Usage Report February 2023

### Referrals (Total + By Source)



### Website Traffic Growth

#### Website Traffic Growth Pageviews Sessions Users Feb-18 20,836 18,487 17,550 16,848 15,106 15,771 Oct-3 12,721 May-18 4634 4183 3924 3444 3473 3043 2710 2537 2494 2410 2199 3589 3415 3053 2768 2667 2244 1995 2003 1985 2008 1964 Dec-30 Feb-22 Mar-22 Apr-22 May-22 Jun-22 Jul-22 Aug-22 Sep-22 Oct-22 Nov-22 Dec-22 Jan 23 Feb 23 Month

### Programs in Database

### Total Database Programs and New Programs



## Monthly RideFACT & Total Contracted Trips



6//

Trips Provided by RideFACT



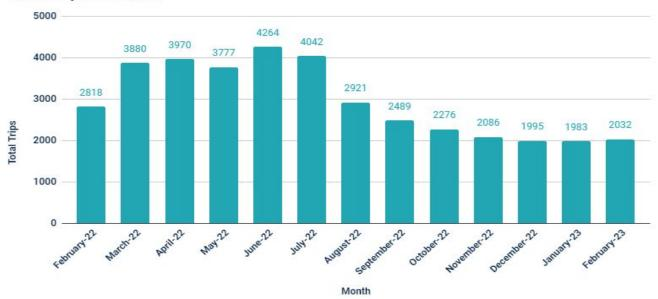
# Trips Provided by Service

#### Trips Provided by Service

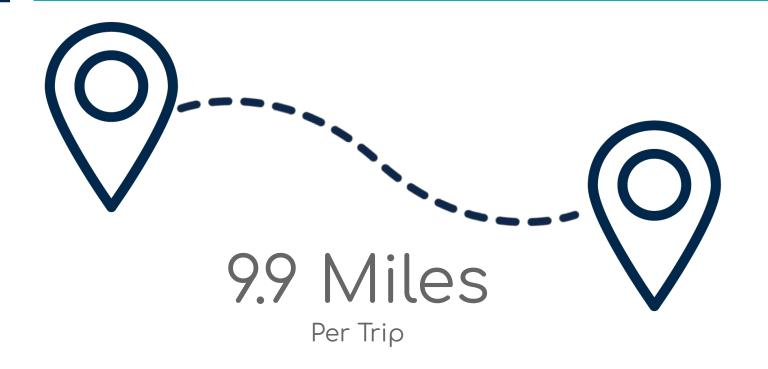


### Total Trips Provided

#### **Total Trips Provided**



### RideFACT Average Mileage Per Trip



### RideFACT Average Trip Cost



### Top Referred Agencies



**Moving Forward Together** 





## Total Trips Since Inception





516 Civic Center Drive Oceanside, CA 92054 www.FACTSD.org

Email: factsd@factsd.org

Phone (760) 754-1252 Toll Free (888) 924-3228

